


VISTAVIEW RETRACTABLE SCREENS

Engineered to be a remarkably simple solution for all large openings. Technology is based on the classic, proven, spring and roll tube method of retraction. No overly complicated systems of cables, or unsightly pleated mesh. VistaView™ is built using the same technology that has been the industry standard for 20 years. VistaView™ is the largest true retractable screen for your project





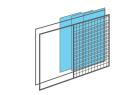
PERFECT FOR BI-FOLD DOORS, MULTI-SLIDE DOORS, OR ANY LARGE OPENING

ALL DOOR TYPES

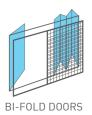
Interior




LIFTSIDE DOORS



MULTI-SLIDING DOORS





CAPTURED EDGE TECHNOLOGY

- Zipper Welded to Mesh Edges
- Locks Screen Mesh in Tight
- Strength to Withstand High Winds
- Resistant to Accidental Impacts

HAND BRAKE SYSTEM

A self locking brake allows you to stop the screen in any position along the track.



















VistaView™ uses a secure zippered track that keeps the screen tight and prevents blowouts. This screen to track retention gives VistaView™ a wind rating of 100+ mph.

VistaView™ channel and recessed cup allows for the track to be easily recessed by builders to give a flush finish.

LARGE OPENINGS

Maximum overall dimension 29'6" x 11'3" double screen, and 14'9" x 11'3" single screen

COLOR OPTIONS

Black, White, Bronze and optional Clear Anodize



TO FIND YOUR NEAREST LOEWEN DEALER GO TO

WWW.LOEWEN.COM OR CONTACT US AT:

E-mail: info@loewen.com

Canada and U.S.A: 1.800.563.9367

International: 1.204.326.6446



Information subject to change without notice.

